TX-1524SW11A-2760V39-03H95

PRODUCT SPECIFICATION

Features:

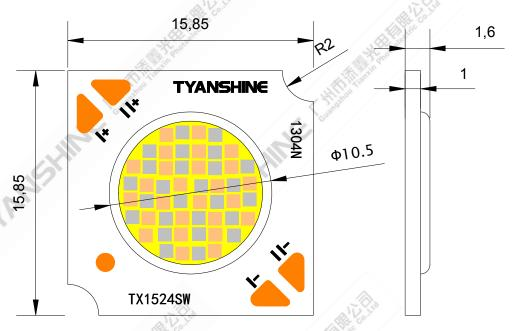
- ◆Excellent transiting heat from LED chip operating under 700mA.
- ◆Provide uniform cross distribution of positive white and warm white dual color scheme, mixed pure.
- ◆High luminous output.
- ♦No UV.
- ◆Encapsulated materials are environmentally certified and meet environmental requirements.

Chip Material: Emitting Color: Applications:

◆Warm white ◆General Lighting

Part No. | TX-1524SW11A-2760V39-03H95 | Spec No. | WKF-DA0108 | Page | 1 of 6

Package Dimensions:



I: Warm White (S); II: White (W)

Notes:

- 1.All dimensions are in millimeters .
- 2. Tolerances unless otherwise mentioned are ±0.25mm.

Code Formats:

TX-1524SW11A-2760V39-03H95

тх	_	15	24	sw	11	A	_	2760	V39	_	03	H95
TYANSHINE	72	series	watt type	performance	LES	texture	_	ССТ	VOL TS	_	вом	Ra

Part No.	TX-1524SW11A-2760V39-03H95	Spec No.	WKF-DA0108	Page	2 of 6
----------	----------------------------	----------	------------	------	--------

Absolute Maximum Ratings

			7/0.		
Parameter	Symbol IF V _R		Ratings	Unit	
Forward Current			700	mA	
Reverse Voltage			Not designed for reverse operation	V	
		S	27		
Power Dissipation	Po	W	27	W	
		S+W	27		
Rusting Townselves	T:	S	150	ŝ	
Junction Temperature	Tj	W	150	$^{\circ}\!$	
Case Temperature (C)	To	C	85	$^{\circ}$	
Electrostatic Discharge Threshold (ESD)	ESD T _{stg} T _{opr}		2000	V	
Storage Temperature			-30~+100	OC.	
Operation Temperature			-30~+85	A proposition C	
(40.4)	1	11,400	190	***	

Notes:

- 1.Specifications are subject to change without notice.
- 2. The data on this specification is for reference only and the actual data is in accordance with the acknowledgment.
- 3.Precautions for ESD:

STATIC SHIELD Electricity and surge damages the LED. It is recommended to use a wrist band or anti-electrostatic glove when handling the LED. All devices, equipment and machinery must be properly grounded.

Part No. TX-1524SW11A-2760V39-03H95	Spec No.	WKF-DA0108	Page	3 of 6	
-------------------------------------	----------	------------	------	--------	--

Electrical Optical Characteristics (Tc=25°C)

Parameter	Symbol	Condition	Emitting color	Min.	Тур.	Max.	Units
Luminous Flux	(0)	A Will Protoes	S	1350	1550	_	lm
Luillillous Flux	φν		W	1800	2100	_	1111
Forward Voltage	Guan		s	35	37	39	V
Forward Voltage	Vi	If=500mA	W	35	37	39	V
Correlated Colour	ССТ		S	2620	2700	2760	K
Temperature			W	5750	6000	6300	K
Viewing Angle at 50 % IV	201/2		S		115	_	Dog
Viewing Angle at 50 % IV			W		115	_	Deg
Reverse Current	I _R	The Ventra	_	A Haring Co. Lea	_	_	μА
Thermal Resistance Junction to Case	Rθ _{J-C}	All de le	-	Frotole -	1.45		K/W
Color Rendering Index	Ra	If=500mA	S	95	_	A STORY	no
Color Rendering index	Change	Allioncell	W	95	-/<	Hill Hou	

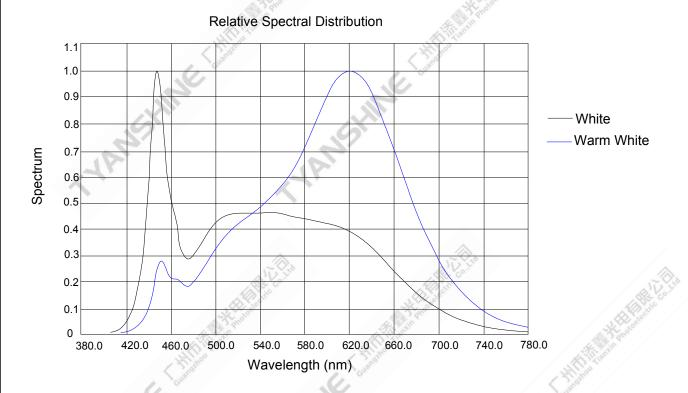
Notes:

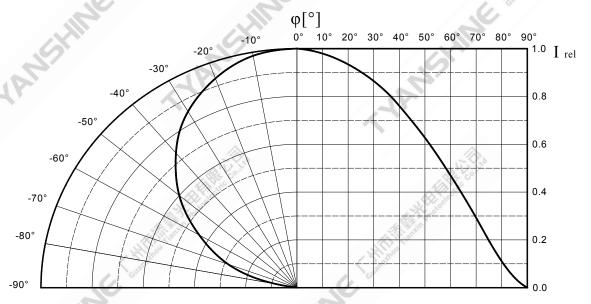
- 1.Luminous intensity is measured with a light sensor and filter combination that approximates the CIE eye-response curve.
- $2.\theta_{1/2}$ is the off-axis angle at which the luminous intensity is half the axial luminous intensity.
- 3.Luminous flux measurement tolerance:±15%.
- 4. Forward voltage measurement tolerance: ±3%.
- 5.Ra measurement tolerance: ±2.

Part No. TX-1524SW11A-2760V	9-03H95 Spec No.	WKF-DA0108	Page	4 of 6	
-----------------------------	------------------	------------	------	--------	--

Typical Electrical/Optical Characteristics Curves

(25°C Ambient Temperature Unless Otherwise Noted)





Notes:

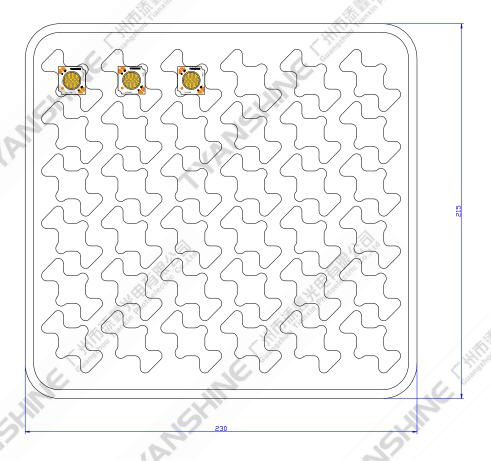
1. 20 1/2 is the off axis angle from lamp centerline where the luminous intensity is 1/2 of the peak value.

2. View angle tolerance is ± 5°.

Part No.	TX-1524SW11A-2760V39-03H95	Spec No.	WKF-DA0108	Page	5 of 6

Dimensions For Cannulation And Packaging

Quantity: 36PCS



Notes:

- 1. All dimensions are in millimeters.
- 2. Tolerances are ±2.0 mm unless otherwise noted.
- 3. The products are packaged together with silica gel, Transport, not to the weight of welding LED light-emitting area, As a result of the weight of LED light-emitting zone in the quality of, Irresponsible of the Company.

Part No. TX-1524SW11A-2760V39-03H95 Spec No. WKF-DA0108 Page 6 of 6